



The economic costs of biological invasions in Brazil: a first assessment

José Ricardo Pires Adelino¹, Gustavo Heringer², Christophe Diagne³, Franck Courchamp³, Lucas Del Bianco Faria², Rafael Dudeque Zenni²

l Programa de Pós-Graduação em Ciências Biológicas, Centro de Ciências Biológicas, Departamento de Biologia Animal e Vegetal, Universidade Estadual de Londrina, CP 6001, 86051-970, Londrina, Brazil 2 Departamento de Ecologia e Conservação, Instituto de Ciências Naturais, Universidade Federal de Lavras, CEP 37200-900, Lavras-MG, Brazil 3 Université Paris-Saclay, CNRS, AgroParisTech, Ecologie Systématique Evolution, 91405, Orsay, France

Corresponding author: Rafael Dudeque Zenni (rafael.zenni@ufla.br)

Academic editor: Franz Essl | Received 30 September 2020 | Accepted 8 February 2021 | Published 29 July 2021

Citation: Adelino JRP, Heringer G, Diagne C, Courchamp F, Faria LDB, Zenni RD (2021) The economic costs of biological invasions in Brazil: a first assessment. In: Zenni RD, McDermott S, García-Berthou E, Essl F (Eds) The economic costs of biological invasions around the world. NeoBiota 67: 349–374. https://doi.org/10.3897/neobiota.67.59185

Abstract

Biological invasions are one of the leading causes of global environmental change and their impacts can affect biodiversity, ecosystem services, human health and the economy. Yet, the understanding on the impacts of invasive alien species is still limited and mostly related to alien species outbreaks and losses in agricultural yield, followed by the understanding of the ecological impacts on natural systems. Notably, the economic impacts of biological invasions have rarely been quantified. Brazil has at least 1214 known alien species from which 460 are recognized as invasive alien species. Still, there are no comprehensive estimates of the cost of their impact and management. Here, we aimed at filling this gap by providing a comprehensive estimate of the economic cost of biological invasions in Brazil. In order to quantify these costs for species, ecosystems and human well-being we used the InvaCost database which is the first global compilation of the economic costs of biological invasions. We found that Brazil reportedly spent a minimum of USD 105.53 billions over 35 years (1984-2019), with an average spent of USD 3.02 (± 9.8) billions per year. Furthermore, USD 104.33 billion were due to damages and losses caused by invaders, whereas only USD 1.19 billion were invested in their management (prevention, control or eradication). We also found that recorded costs were unevenly distributed across ecosystems, and socio-economic sectors, and were rarely evaluated and published. We found that the economic costs with losses and damages were substantially greater than those used for prevention, control or eradication of IAS. Since our data show costs reported in Brazil for only 16 invasive alien species, our estimates are likely a conservative minimum of the actual economic costs of biological invasions in Brazil. Taken together, they indicate that invasive alien species are an important cause of economic losses and that Brazil has mostly opted for paying for the damage incurred by biological invasions rather than investing in preventing them from happening.

Abstract in Portuguese

Os impactos resultantes da introdução de espécies exóticas e invasoras (t.c.p. invasão biológica) é um dos principais fatores associados as mudanças ambientais em escala global, cujos impactos afetam direta e indiretamente a biodiversidade, os serviços ecossistêmicos, o bem estar e a saúde humana, e a economia. Contudo, muito do conhecimento sobre os impactos das espécies exóticas e invasoras ainda é limitado aos prejuízos observados em áreas de cultivo e plantações, negligenciando o impacto de surtos de espécies exóticas em sistemas ecológicos e naturais. Somado a isso, é notável o desconhecimento dos impactos econômicos da invasão biológica que são raramente quantificados e reportados. No Brasil estima-se a ocorrência de ao menos 1214 espécies exóticas estabelecidas das quais 460 são reconhecidas como espécies invasoras. Ainda assim, as estimativas dos custos relacionados aos respectivos impactos por prejuízos e por manejo de espécies exóticas e invasoras são desconhecidos. Neste estudo, pretendemos contribuir para preencher esta lacuna sumarizando os custos econômicos da invasão biológica para o Brasil. Para quantificar os custos econômicos da invasão biológica usamos informações em nível de espécie, ecossistemas, bem estar e saúde humana, e setores socio-econômicos disponíveis no primeiro levantamento de dados global para custos econômicos da invasão biológica, InvaCost. Encontramos que os custos reportados para o Brasil apresentam valor mínimo de USD 105,3 bilhões ao longo dos últimos 35 anos (1984-2019), com custo médio de USD 3,02 (± 9,8) bilhões ao ano. Detectamos que USD 104,33 bilhões estão relacionados a prejuízos (danos e perdas) causados por espécies invasoras, enquanto USD 1,9 bilhões foram investidos em ações preventivas como o de manejo, controle ou erradicação de espécies. Além disso, nossos resultados apontam para uma significativa disparidade dos custos econômicos entre os diferentes setores analisados (ecológicos, sociais e econômicos) reforçando a escassez de dados econômicos reportados e ou disponíveis para análise. Com os dados disponiveis observamos que os custos econômicos dos prejuízos (perdas e danos) foram mais representativos do que os custos de prevenção, controle e erradicação de espécies exóticas e invasoras. Uma vez que nossos dados de custo disponíveis para o Brasil estão associados apenas à presença de 16 espécies invasoras, certamente nossos resultados representam uma estimativa conservadora que reflete o valor mínimo esperado para os custos atuais dos impactos econômicos referente a presença de espécies exótico invasoras para o Brasil. Em conjunto, providenciamos a primeira análise de custos econômicos baseado em evidências que indicam que o custo com espécies exótico invasoras no país está associado à reversão dos prejuízos acometidos pela invasão biológica ao invés do incentivo em investimento para a prevenção de danos. Portanto, concluímos que espécies exótico invasoras são uma importante fonte do prejuízo econômico ao país.

Keywords

Biological invasions, economic cost, economic damage, Invasive species impact, InvaCost database, invasive alien species, Invasion management

Introduction

The pervasive impacts of invasive alien species (IAS hereafter) are complex and multi-faceted, since IAS are responsible for substantial damages in social, ecological, and human health worldwide (Strayer 2012; Jones 2017; Bradley et al. 2019; Crystal-Ornelas

and Lockwood 2020a). Among the wide range of impacts imposed by IAS are changes in native species composition (Vilà et al. 2011; but see Crystal-Ornellas and Lockwood 2020b), the decline in biodiversity (Bellard et al. 2016; Doherty et al. 2016), disturbance in ecosystem services and environmental functioning (Ricciardi et al. 2013), spreading diseases that affect human well-being (Shepard et al. 2011; Shackleton et al. 2019; Nuñez et al. 2020) and destruction of croplands (Paini et al. 2016). However, public awareness of the impacts associated with IAS seems to be insufficient to support effective management efforts in prevention, control, and eradication. Thus, mitigation of biological invasions remains a challenge. For instance, although the ecological impacts of IAS have been more thoroughly scrutinized (Blackburn et al. 2014; Gallardo et al. 2016; Crystal-Ornelas and Lockwood 2020b), there is a scarcity of information on economic costs imposed by IAS. Because economic costs are distributed over the market and non-market sectors (Bradshaw et al. 2016), understanding the type and the magnitude of economic costs associated with IAS are key for environmental management and for raising public awareness. Therefore, knowing IAS impacts becomes more relevant in the current context where many more species are expected to be introduced and become invasive worldwide (Seebens et al. 2017; Seebens et al. 2020).

Despite the growing knowledge in IAS distribution patterns and drivers (e.g., Dawson et al. 2017), estimating the impact of IAS remains a challenge owing to the temporal and spatial scales in which they occur, and the potential myriad of indirect effects that some IAS can have on ecological and human systems (Shackleton et al. 2019). With the recent development of standardized ecological (Blackburn et al. 2014, IUCN 2020) and socio-economic assessments (Bacher et al. 2018) of IAS impacts, it is increasingly clear that high-quality and comprehensive information is still lacking for most taxa, systems and regions. Yet, these data are necessary for researchers, managers and policy makers to develop and implement effective management programs towards IAS.

The economic cost of biological invasions tends to incur even when the ecological or human health impacts decrease. Indeed, managing invasions to reduce their ecological impact also produces an economic impact by consuming monetary and human resources. However, different sectors of activity differ in their required costs for managing IAS. In Brazil, IAS can rapidly damage crops fields and directly impact a wide range of commodities imposing billions of Reais (R\$) in cost distributed over damage repair, species invasion mitigation, and prevention strategies (Oliveira et al. 2013; Oliveira et al. 2014; Pozebon et al. 2020). Furthermore, in tropical regions, IAS impact can be more severe and threat human well-being substantially by spreading multiple zoonotic diseases (i.e., dengue, chikungunya, and zika virus spread by species of the genus Aedes), consequently causing severe economic impact associated with human care (Teichi et al. 2017). Finally, IAS spread diseases into Forestry plantations (Schnell e Schühli et al. 2016) and imposes severe costs with IAS management and eradication in conservation areas (Guimarães et al. 2017). Therefore, partitioning of the economic impact of IAS over multiple activity sectors is central for understanding and planning effective impact reduction.

Despite the comprehensive impacts generated by IAS, the economic costs of biological invasions are rarely assessed (Diagne et al. 2020; Heringer et al. 2021 for the costs in Latin America) and effective management and policy decisions for the best possible resource allocation remains doubtful in most cases. Knowledge of the economic effects of IAS in a region can help inform management and policy decisions as well as raise public awareness regarding the implications of biological invasions on people's lives. Globally, the economic impact of biological invasions was estimated to reach at least USD 1.288 trillion between 1970 and 2017 (Diagne et al. 2021) owing to impacts associated with biodiversity loss, spread and cause of human diseases, damage to goods and infrastructure, and increased costs of travel and international trade. For Central and South Americas, when applying the same criteria used here, the known economic impact of invasive alien species has recently been estimated at USD 146.5 billion (see Heringer et al. 2021). In South America, Brazil is one of the world's rising economies (Shukla et al. 2018) that hosts two global biodiversity hotspots covering 17.25% of the hotspots surface area worldwide (Myers et al. 2000; Mittermeier et al. 2011). However, its biodiversity, ecological structure and ecosystem services (Pauchard et al. 2018) have been severely impacted by the damage imposed by human activities (Soares-Filho et al. 2014; Venter et al. 2016) which in turn raise opportunities for new IAS impacts. For Brazil, even though studies have shown the widespread presence and negative impacts of many invasive alien species (e.g., Zenni and Ziller 2011; Fontoura et al. 2013; da Rosa et al. 2017), the only general estimation for the economic impact of invasive alien species for the country was made 20 years ago based solely on the estimated impacts of rats and human diseases (Pimentel et al. 2001). Therefore, there is a knowledge gap regarding the costs with IAS in Brazil.

Here, we investigated the economic costs associated with the presence of IAS in Brazil. For the purpose of this study, invasive alien species are any non-native species that generate economic impact on ecological, societal or environmental sectors of activity. Using studies that report the economic impact of alien species we evaluated the reported expenses based on IAS identities, intervention classes and costs in environmental and societal sectors. Furthermore, by using InvaCost, a global dataset of the economic costs of invasive species (Diagne et al. 2020), we estimated the total cost of biological invasions in Brazil, as well as the distribution of these costs over the different economic sectors and type of costs. Finally, we tested whether the economic costs associated with the presence of IAS reflect preventive actions for managing or enduring damages and losses caused by IAS.

Method

The species list used in this study was obtained from the InvaCost database (Diagne et al. 2020). InvaCost is a global database (N = 9,823 entries) constructed from a systematic review in peer-reviewed articles, official reports and grey material that considers as IAS any non-native species that results in economic impact on the ecological, societal

or environmental sector of activity (for details see Diagne et. al 2020 and Angulo et al. 2021). The resulting database is the most comprehensive, harmonized and robust global-scale data compilation and description of economic cost estimates associated with IAS reported in the existing literature (Diagne et al. 2020; https://doi.org/10.6084/m9.figshare.12668570). To compile these data, the Web of Science, Google Scholar, and Google search engines were used with standardized search strings (for details see Diagne et al. 2020). Additionally, institutions, researchers and managers were contacted in order to find all possible references. For Brazil, both English and Portuguese literature were used (Angulo et al. 2021).

From the InvaCost database, we selected all entries referring to Brazil (N = 54) by using the 'Official country' column of the dataset and used the 'expandYearlyCosts' function of the R package invacost (Leroy et al. 2020) to expand the dataset. This function expands the annual cost to the period of time higher than one year. Thus, each estimate cost corresponds to an annual cost, which was repeated as many times as the number of years over which the cost occurred. Then, the total reported cost entries after data 'expansion' (N = 173) was used in further analysis. However, owing to the small number of resulting cost information (N= 173 for 16 species), we did not remove the data classified as having low reliability (N = 55) and as potential implementation (N = 11), contrary to other studies using the InvaCost database which did not include these data (e.g., Heringer et al. 2021). The variable reliability refers to the accessibility of cost based on the availability of the information (i.e., low for not fully accessible information) and implementation indicates if the costs were incurred (i.e., observed) or expected, for example through modelling or extrapolation (i.e., potential). Therefore, these metrics represent the confidence attributed to the observed costs (Suppl. material 1: Table S1). Importantly, all cost data were converted to 2017 US Dollars (USD).

To estimate the total economic cost of IAS, we summed up all annual costs considering the ecological and societal sectors of activity for which information was available (i.e., without considering management or damage repair as distinct classes). The former is represented by the costs directly linked with species information on terrestrial, aquatic or both terrestrial and aquatic ecosystems (i.e., there is no marine species in the Brazil dataset). For the societal costs we used the market sector and the type of cost classes of reported economic costs. The market sector is a categorical variable that links the economic costs in the following six business classes: agriculture, stakeholders or decision makers, environment, forestry, health, and public and social welfare (for definition of each market sector see Table 1). Similarly, the type of cost classes directly links the economic costs with the following seven categories: control, damage repair, damage loss, eradication, medical care, prevention and research (for definition of each type of cost see Table 2).

In order to evaluate if the economic costs differed between costs used to repairing damage from costs used to IAS management, we used the impact year and the costs associated to create a new variable derived from the type of costs, here named of intervention group ("Type_2" in InvaCost database). The latter is a categorical variable where the seven types of cost classes explained above were reorganized into the

Table 1. Description of market sectors impacted by IAS in Brazil. Descriptions follow the classification used in the InvaCost database (Diagne et al. 2020).

Market sector	Description
Agriculture	Food and other useful products produced by human activities (i.e., plant resources, crop growing,
	livestock breeding, land management).
Stakeholders or	Governmental services or official organizations that allocate efforts and resources for the management,
decision makers	control, and eradication of IAS.
Environment	Impacts impose by IAS on natural resources, ecological processes or ecosystem services.
Forestry	Impacts impose by IAS on forest-based activities and services (i.e., timber production, industries).
Health	Directly or indirectly impact imposed by IAS that negatively affect human well-being or and the sanitary
	state of people (i.e., vector control, medical care and other derived damage on human productivity).
Public and social welfare	Directly or indirectly impact imposed by IAS on activities, goods or services that contribute to the human
	well-being and safety in our societies, including local infrastructures (e.g. electric system), quality of life
	(e.g. income, recreational activities), personal goods (e.g. private properties, lands), public services (e.g.
	transports, water regulation), and market activities (e.g. tourism, trade).

Table 2. Description of Type of Cost imposed by IAS in Brazil.

Type of cost	Description
Control	Costs used to control IAS population.
Damage repair	Costs used to repair the damages associated with IAS on local infrastructures or other human activity that affect the
	quality of life, personal goods, public services and market activities.
Damage loss	Costs used to repair the losses associated with IAS on food and other useful products produced by human activities.
Eradication	Costs used on activities that act on IAS mitigation aimed towards complete removal of IAS (e.g., authorized hunting).
Medical care	Costs used to medical care and other human well-being treatment (e.g., treatment of vector borne diseases).
Prevention	Costs used in surveillance, monitoring and other activities that help to prevents the trade, transport and/or
	introduction of alien species.
Research	Costs on theoretical (e.g., academic research on IAS), applied (e.g., evidence-based decisions plans) and technological
	(e.g., technological tools) knowledge that support strategies to reduce, control or mitigate the impacts imposed by IAS.

following group of intervention: damage, management, and mixed (Suppl. material 2: Table S2). This predictor indicates the type of intervention that caused the following expending: 1) damage – for costs related to the losses and repairs of damages associated with invasive species; 2) management – for costs related to the management of invasive alien species and other costs not included in damage repair; and 3) mixed – for costs related to the expenses reported without differentiation between damage and management. Then, using the intervention group variable, we fit an ANOVA comparing the three groups of costs with post-hoc Tukey contrast by least-squares means from *emmeans* package and tested the residual normality by Shapiro-Wilk.

Results

We found reports of economic costs for 16 IAS (Table 3). Together, the reported costs accumulate to USD 105.53 billion, or ca. R\$ 349.3 billion, representing an average annual cost of USD 3.02 (± 9.8) billion (Fig. 1). From the total, USD 28.3 billion were based on cost entries with low reliability or expected costs and USD 76.8 billion

Table 3. Profile table of invasive alien species. Species: indicates species name. Impact descriptor: A brief overview of the available information of the impacts imposed by each of 16 invasive alien species.

Species	Impact descriptor
Aedes spp.	Is the vector of the most important mosquito-borne disease that impacts human health in the world (Gould et al.
	2017). In Brazil, it is responsible for the spread of at least three different arboviruses (i.e., Dengue, Zika and
	Chikungunha) that threaten human well-being (Marcondes et al. 2016) costing millions of reais with insecticides, larvicides and medical care (Teich et al. 2017).
Artocarpus	Is associated with the Brazilian Atlantic forest (i.e., the most fragmented biomes of the country, see Ribeiro et al. 2009).
heterophyllus	In Brazil, A. heterophyllus occurs closer to human settlements as a fruit tree and ornamental species (Zenni and Ziller
1 3	2011) where it usually dominates species biomass and reduce small mammal composition (Boni et al. 2009; Abreu and
	Rodrigues 2010; Fabricante et al. 2012; Mello et al. 2015).
Bemisia	Is one of the most economically detrimental invasive alien species that damage a wide variety of horticultural,
tabaci	ornamental, and field crops worldwide (De Barro et al. 2011). In Brazil, its occurrence is associated with ornamental
	plants (de Moraes et al. 2017), and its economic costs with insecticides production, biological control plans, and
	virus diseases in field crops (Navas-Castillo et al. 2011; Gilbertson et al. 2015; Cavalcante et al. 2015; Inoue-Nagata
	et al. 2016).
Brachiaria	Is one of the ecologically impactful invasive alien species that belongs to the group of invasive grasses (Zenni and Ziller
eminii	2011). Its costs are associated with fire disturbance (Ribeiro et al. 2000; Gorgone-Barbosa et al. 2016), cattle poisoning
	(Riet-Correa et al. 2011), competitive exclusion by allelopathic compounds (Barbosa et al. 2008; Damasceno et al.
	2018) and reduction of floristic and native species diversity (Durigan et al. 2007; Almeida-Neto et al. 2010).
Cinara spp.	Initially recorded in Brazil in 1996, the species specifically affect the pine plantations productivity which are composed
	by Pinus taeda and Pinus elliottii species (Penteado et al. 2000). The economic costs are associated with the Forestry
	sectors that manage biological control programs and technology development (Schnell e Schühli et al. 2016).
Cydia	Is one of the most economically detrimental apple pests in the world (Beers et al. 2009; Jiang et al. 2018), and its
pomonella	damage can cause complete crop losses. In Brazil, its economic costs are associated with the development of species
	eradication planning (PNEPC) that costs US\$ 398,000 annually (Kovaleski and Mumford 2007; Kovaleski et al. 2015).
	Since 2014 the species is considered eradicated (Kovaleski et al. 2015).
Drosophila	Reported by the first time in 2013 in Brazil's southern provinces (Deprá et al. 2014), its impact is poorly known.
suzukii	However, because of the several economic impacts on fruits growers in North America (Goodhue et al. 2011; Walsh et
	al. 2011), predictive models indicate wide economic impact in the Brazil's Southern region suggesting fig and pear crops
	as the main impacted host species (Benito et al. 2016).
Eragrostis	The species impacts more than one million hectares in Brazil's southern grasslands (Medeiros and Focht 2007). Its
plana	spread imposes impact by outcompeting with native species (Ferreira et al. 2008). Its costs are associated with the
	development of new technologies in order to mitigate and prevent species spreading as well as the low yield in feeding
	animals (Zenni and Ziller 2011; Baggio et al. 2018).
Helicoverpa	Are economically impactful invasive alien species that damage a wide variety of field crops worldwide including
armigera/Tuta	tomatoes. In Brazil, its economic impact is associated with crop damages (Czepak et al. 2013) and the development of
absoluta	advanced genetic modification technologies in order to improve the crop resistance to its respective pest (Thomazoni et
7.	al. 2013; Silva et al. 2016).
Limnoperna	Is one of the economically impactful invasive alien species that damage ecological, economical and human wellbeing
fortunei	worldwide (Boltovskoy 2015). Is responsible for impact the hydropower generation (Darrigran et al. 2007), water
	quality (Darrigran and Damborenea 2011), structure and function of the ecosystem (Boltovskoy and Correa 2015) and
	damage man-made structures (Boltovskoy 2015). In Brazil, its economic costs are distributed over multiple ecological and social activities sectors.
Panicum	This is an invasive alien species that belongs to the group of invasive grasses. Its ecological impact is associated with the
maximum	overconsumption of soil nitrogen (Leite et al. 2019) and slowing ecological succession (Montoani and Torezan 2016).
THE CONTRACTOR OF THE CONTRACT	Its economic costs are associated with herbicide and fertilization chemical production.
Pinus spp.	The species are one of the most common alien species used in forest plantations and management. In Brazil, its
	ecological and economic impacts are associated with negative effects in the native community (Brewer et al. 2018),
	water consumption and quality (Mello et al. 2018), citizen engagements in order to design effective species management
	(Dechoum et al. 2019), impacts on phytosanitary diseases (Schnell e Schühli et al. 2016), and changes in ecosystem
	services, functions, soil composition and nutrient cycling (Valduga et al. 2016).
Rhinella	Impacts and costs with this species are associated with biodiversity damage and eradication control. However,
marina	information of its impact in Brazil seems to be scarce (Forti et al. 2017).
Salvator	Invasive in the Fernando de Noronha archipelago the species is considered a threat to the native community species by
merianae	hosting, transporting, and spreading parasites to new regions (Ramalho et al. 2009). Further, effective management of
	the species is a challenge which incurs in economic costs associated with conservation plans design and in its absence
	the species can harm the livelihood of the local population by spreading zoonotic diseases (Abrahão 2019).

Table 3. Continued.

Species	Impact descriptor
Sirex noctilio	Is one of the most relevant threats to plantation forestry in South America and its impact is mainly associated with
	disease outbreaks in both natural and planted forests resulting in high levels of tree mortality (Corley et al. 2019). In
	Brazil, its presence is associated with Pinus spp. plantations which is composed by Pinus taeda and Pinus elliotti species
	(Iede et al. 2016) which the economic cost of species is estimated in USD 9 million annually over 4 hundred thousands
	of tree hectare (Schnell e Schühli et al. 2016).
Sus scrofa	Is one of the largest and most widespread invasive alien species in Brazil and it is responsible for several damages in vegetation surface, herbivory, rooting, soil overturning and crop fields damage (Hegel and Marini 2013; Pedrosa et al.
	2015). Its economic costs are associated with species eradication control programs and crops damage.

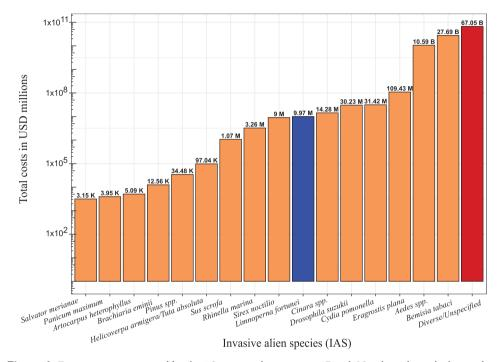


Figure 1. Economic costs incurred by the 16 invasive alien species in Brazil. Numbers above the bars indicate the abbreviated cost in thousand (K), millions (M) and Billions (B) of US dollars. Orange indicates costs assigned to the terrestrial ecosystem. Blue (i.e., *Limnoperna fortunei*) indicates costs assigned to the aquatic ecosystem. Red (in Diverse/unspecified) indicates costs assigned to both terrestrial and aquatic ecosystems.

were based on high-reliability and incurred costs. The reported economic costs among species ranged from USD 3.15 thousand (*S. merianae*, Fig. 1) to USD 27.68 billion (*B. tabaci*, Fig. 1). The five costliest invasive alien species together had a cumulated reported cost of USD 38.44 billion and were distributed within the damage intervention group (Fig. 2, ANOVA; F = 7.123; p = 0.046). Two of the top five costliest species occurred within the management intervention group. None of the top five species occurred within the mixed intervention group (Fig. 2).

In respect to ecosystem type, 52.4% of the costs (USD 55.28 billion) were distributed across both aquatic and terrestrial ecosystems. The costs reported exclusively for terrestrial ecosystems totaled USD 50.24 billion and had *Aedes* spp. as the costliest

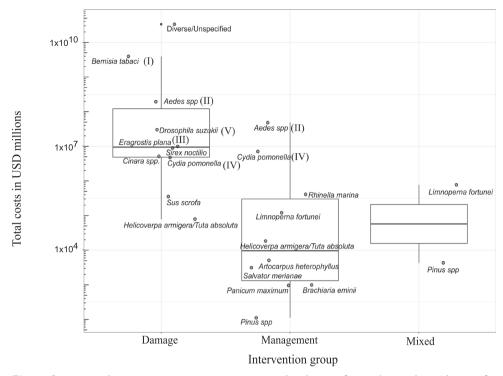


Figure 2. Invasive alien species economic impact associated with type of cost. The post hoc Tukey test for the differences shown statistically significance between damage and management type of cost (Estimate = 2.895 ± 0.78 , t value = 3.692, p-value = 0.003). The differences between Damage to Mixed (Estimate = 2.608 ± 1.35 , t value = 1.921, p-value = 0.102) and Management to Mixed (Estimate = -0.2864 ± 1.35 , t value = -0.211, p-value = 0.835) were not statistically significant. Filled circles indicate species within each type of cost group. The costliest species are pointed out by roman numbers according to the top five costly species rank.

species. The costs reported exclusively for aquatic ecosystems totaled USD 9.97 million and were only due to expenses caused by *L. fortunei*. Considering both terrestrial and aquatic ecosystems, the class Insecta was over-represented, followed by Bivalvia and Liliopsida. The species *Aedes* spp., *L. fortunei*, *B. eminii* and *E. plana* were the costliest species in Brazil (Figure 3). Surprisingly, there were no costs reported for marine ecosystems.

The economic costs reported as damage contributed with 98.9% of the available cost information and was estimated at USD 104.33 billion, whereas management contributed with 1.13% of the total, reportedly costing USD 1.19 billion. Mixed costs represented less than 1%, at USD 7.7 million (see Suppl. material 3: Table S3). When partitioning the economic costs into classes of market sectors we observed that mixed sectors contributed 61.8% of the total cost, corresponding to USD 65.2 billion. Apart from mixed sectors, agriculture was the most impacted sector with an economic cost estimated at USD 39.61 billion, followed by health with USD 665.85 million and authorities-stakeholders with USD 24.37 million. The remaining impacted sectors

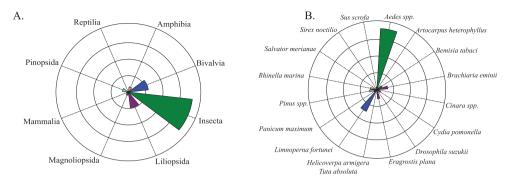


Figure 3. Radar plot showing the frequency of invasive taxonomic classes (**A**) and invasive alien species (**B**) distributed across different ecosystem types. Overrepresented species were: *Aedes* spp. (N = 73), *Limnoperna fortunei* (N = 29), *Brachiaria eminii* (N = 13) and *Eragrostis plana* (N = 11). Species with intermediate representativeness were *Pinus* spp. (N = 9), *Rhinella marina* (N = 8), *Bemisia tabaci* (N=7) and *Cydia pomonella* (N=5). The remaining species were underrepresented (N < 5). The overrepresented taxonomic classes were Insecta (N =93), Bivalvia (N=29) and Liliopsida (N=24), whereas the remaining ones were underrepresented (N <10).

were forestry with a cost of USD 14.28 million, public and social welfare with USD 9.97 million and environment with USD 59.24 thousand (Figure 4). The reported cost of each species by sector varies from USD 96.65 thousands for *B. eminii* in the environment sector to USD 3.96 billion incurred by *B. tabaci* in the agriculture sector (Suppl. material 4: Table S4). Representativeness of species on economic impact over the market sectors indicates that agriculture and environment were impacted by more species than the remaining market sectors, six species each one (see Fig. 6A). Agriculture suffered the highest economic impact caused by *B. tabaci*, *C. pomonela*, *E. plana* and *D. suzukii*, followed by the forestry sector, which was impacted by *Cinara* spp. and *S. noctilio*, and the health sector which was impacted by *Aedes* spp.

Regarding the type of intervention, damage losses contributed 89.9% of the available cost estimation at USD 94.91 billion, followed by medical care with USD 9.29 billion and species control with USD 1.19 billion (Fig. 5, see Suppl. material 3: Table S3). The remaining types of costs were indirect costs (USD 126.16 million reported), damage repair (USD 7.67 million), research (USD 3.91 million), prevention (USD 864.24 thousand) and eradication (USD 411.61 thousand) (Figure 5). The cost of each species by activity sectors varied from USD 96.65 thousand by *B. eminii* in the control to USD 3.96 billion incurred by *B. tabaci* in the damage-loss (Suppl. material 5: Table S5). Representativeness of species on economic impact over the type of costs indicated that control had nine species associated with economic impact. The highest impact was caused by *Aedes* spp. and *C. pomonella*. Similarly, damage-loss was reported for eight species, of which two species (*S. scrofa* and *H. armigera*) had the lowest cost reported (see Fig. 6B). Conversely, six species had considerably high impact in the damage-loss, with *B. tabaci* as costliest species. Finally, costs associated with medical care were reported exclusively for *Aedes* spp. (Fig. 6B).

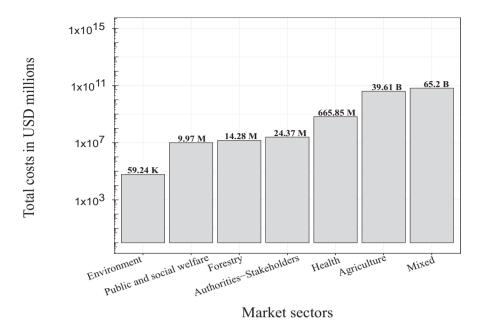


Figure 4. Economical costs with invasive alien species partitioned over seven market sectors. Numbers above the bars indicate the abbreviated cost in thousand (K), millions (M) and Billions (B) in 2017 US dollars over a time span of 35 years.

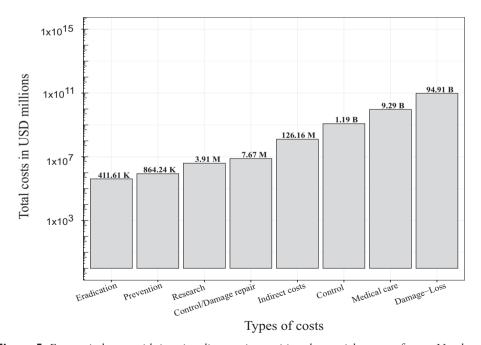


Figure 5. Economical costs with invasive alien species partitioned over eight types of costs. Numbers above the bars indicate the abbreviated cost in thousand (K), millions (M) and Billions (B) in 2017 US dollars over a time span of 35 years.

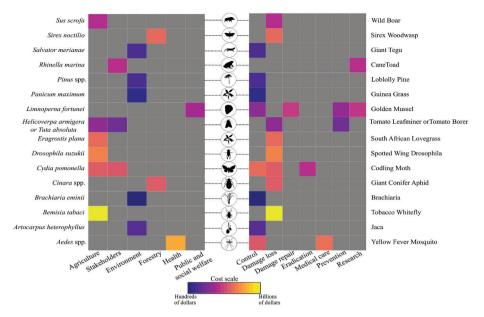


Figure 6. Heat map depicting the economic costs associated with species, market sectors and cost type. Each block indicates the cost incurred by each species over a specific market sector (in left) and cost type (in right). Gray blocks are associations with no available cost information and colorful blocks indicate the intensity of the economic cost incurred by each species. Low cost intensity (i.e. hundreds and thousands of dollars) are represented by blue to purple color transitions and high cost intensity (i.e. billions of dollars) are represented by orange to yellow color transitions. The remaining colors represent intermediate cost intensity (i.e., millions of dollars). Each row of the heatmap corresponds to one species and the species name and its vernacular name are depicted in the left and right margins of the heatmap respectively. Each column of the heat map corresponds to an impacted market sector and the type of cost required to overcome invasive species impact. The circles in the middle depicts a visual representation of invasive organisms. All silhouettes were freely obtained from www.phylopic.org.

Discussion

Here, we have provided the first detailed assessment of the economic costs of biological invasions in Brazil since the study of Pimentel et al. (2001). The relevance of the information provided here lies in incorporating detailed information of the estimated economic impact of invasive alien species, their impact on natural ecosystems, and multiple relevant economic sectors in Brazil. The present study represents a substantial improvement in the knowledge of IAS impacts, environmental and social perception and differ from previous studies that provide economic costs with no indication of the invasive status of the species (Oliveira et al. 2013; Oliveira et al 2014; Teich et al. 2017). Considering that we found economic costs for only 16 species from at least 460 known alien species classified as invasive in Brazil (Ziller et al. 2020), we caution that the USD 105.53 billion figure is a conservative minimum estimate of the actual

economic impact. Still, the estimated costs with invasive alien species corresponded to 0.26% of the sum of Brazil's Gross Domestic Product from 1984 to 2019.

The quantification and reporting of economic costs of biological invasions were not a common practice in Brazil. Also, part of the available reports lack in accuracy, as there were 55 entries (ca. 31%) classified as low reliability. For instance, despite the high relevance of freshwater ecosystems in Brazil and the harmful effects of invasive alien species in aquatic environments (Pelicice et al. 2013), there were economic costs estimated for only one aquatic invasive alien species – the Golden mussel (L. fortunei) which impacts hydropower plant systems (de Campos et al. 2014). In addition, there were no costs associated with invasive alien species in marine ecosystems despite the fact that prevention, surveillance, and eradication of invasive species in marine ecosystems are officially one of the 10 goals established by the ministry of the environment as a strategy to conserve and mitigate the negative effects of invasive species in marine ecosystems. For example, the invasive lionfish Pterois volitans and orange cup coral Tubastraea coccinea are considered in Brazil's biodiversity plan for protecting coral reefs environments (PAN/ Corais). Lionfish is an aggressive predatory IAS that impacts ecosystem functioning and threatens human well-being with human poisoning (Carlos-Júnior et al. 2015; Haddad Ir et al. 2015; Bumbeer et al. 2018). Orange cup corals (a species of sun coral) impact ecosystem dynamics and structure of native reef communities (Miranda et al. 2018; Silva et al. 2019). However, despite the intense efforts to understand the impacts of these invasive alien species, information on economic costs has not been formally gathered or published. In fact, the tendency of skewed evidence on environmental and conservation practices towards terrestrial ecosystems have previously been reported (Overbeck et al. 2015; Azevedo-Santos et al. 2019), including in the context of invasion costs (Cuthbert et al. 2021). Therefore, the actual costs of biological invasions in Brazil are probably much greater than the reported costs presented in this study.

Considering terrestrial ecosystems, we observed high costs by invasive insects (Fig. 3). Invasive alien insects are globally recognized as the main cause of agriculture (Bradshaw et al. 2016; Paini et al. 2016) and forestry damages (Aukema et al. 2011). Similarly, in Brazil insects (i.e., native and alien) are the main source of costs incurred in crop fields (Oliveira et al. 2013; Oliveira et al. 2014) and forestry plantations (Schnell e Schühli et al. 2016). Further, it is known that at least 24 insect species, four of which are present in this study, constitute the most important crop pests in Brazil since 1900, costing billions of dollars for the economy (Oliveira et al. 2013). The prevalence of invasive insects in the reported economic costs reflects the relevance of the agriculture and forestry sectors in the economic expenses associated with invasive species. Also, invasive alien insects (e.g., Aedes spp.) also affect public health by spreading vector-borne human diseases, increasing the economic impact perception (Taichi et al. 2017). Furthermore, and although it is well-known that mammals have high environmental impacts in Brazil (da Rosa et al. 2017), little is known about economic costs of invasive alien mammals.

The association between the agriculture sector and economic costs incurred by invasive alien species is not surprising (Oliveira et al. 2013; Oliveira et al. 2014). Indeed,

agriculture represents one of the greatest portions of the Brazilian economy and has been responsible for 24.31% (\pm 4.06) of the country's Gross Domestic Product over the last 23 years on average (CEPEA). However, effective strategies to mitigate the impact of invasive alien species likely occur with the engagement of the private sectors' interests that support technological progress. For example, Kovaleski et al (2015) highlight that the eradication of the Codling moth only occurred due to the combined activity among multiple Brazilian apple private sector institutions. However, planning effective design seemed to be more feasible for species that impose a direct impact like invasive crop pests. For species with indirect impacts on the economy, such as environmental impacts, new challenges are imposed for planning effective design that require the engagement of multiple sectors.

Clear information on prevention strategies for invasive alien species and costs were missing and indicate the necessity for a country-level integrated database of invasive alien species, management programs and research, such as indicated in the Brazil's National Strategy for Invasive Alien Species – CONABIO Resolution 05/2019 – and its implementation plan (SBio/MMA Ordinance 3/2018; Resolution 05/2019). Indeed, 10 entries (USD 824.64 thousand) reported prevention as a type of cost in Brazil. Prevention strategies for IAS exist in Brazil but are currently limited and lack operational coordination (but see Brazil's National Strategy for Invasive Alien Species – CONABIO Resolution 05/2019). This supports the notion that in Brazil, as well as in Central and South America in general (Heringer et al. 2021), resource allocation for biological invasions focus on IAS with large observed impacts at later stages of invasion (i.e., *Aedes* spp. and *L. fortunei*). This represents a reactive approach that tends to be more expensive and less effective than preventing the alien species invasion and impacts (Wittenberg and Cock 2001; Leung et al. 2002).

In summary, here we have provided a first national estimate of the total economic cost of biological invasions in Brazil. The reported USD 105.53 billion of expenses in 35 years for 16 species is a conservative estimate of the total cost of biological invasions, as it only included direct and publicly available costs, which remain strikingly few. In addition to the clear biases in taxonomic groups, regions and activity sectors, some costs dissolved in broader actions, such as sanitary border control, ecosystem restoration efforts and environmental research were not estimated (Brancalion 2019). Costs of losses owing to biological invasions, such as ecosystem services degradation and yield reductions were also lacking from the literature. Brazil has at least 460 invasive alien species (Ziller et al. 2020) and hundreds more of naturalized species with invasive potential (Zenni 2015; da Rosa et al. 2017; Forti et al. 2017; Ziller et al. 2020; Bueno et al. 2021) and costs were reported for only 16 of them. Yet, Brazil is the country with the highest reported cost with invasive alien species in Latin America (Heringer et al. 2021; Rico-Sánchez et al. 2021; Crystal-Ornelas et al. 2021), and still the cost is unknown for most IAS. There is an urgent need for better reporting of both economic losses and costs imposed by IAS, as well as effective policy and management actions to reduce these costs.

Acknowledgements

The authors acknowledge the French National Research Agency (ANR-14-CE02-0021) and the BNP-Paribas Foundation Climate Initiative for funding the Invacost project that allowed the construction of the InvaCost database. The present work was conducted following a workshop funded by the AXA Research Fund Chair of Invasion Biology and is part of the AlienScenario project funded by BiodivERsA and Belmont-Forum call 2018 on biodiversity scenario. We also acknowledge all researchers and environmental managers who kindly answered our request for information about the costs of invasive species. JRPA thanks the researchers of the Invasion Ecology and Biodiversity Conservation Laboratory from Universidade Federal de Lavras for the discussions and analytical support. GH was supported by Coordenação de Aperfeiçoamento de Pessoal de Nível Superior – Brasil (Capes) – Finance code 001. LDBF thanks Brazilian National Council for Scientific and Technological Development (CNPq – 306196/2018-2) and Minas Gerais Research Foundation (FAPEMIG) for financial support. CD was funded by the BiodivERsA-Belmont Forum Project "Alien Scenarios" (BMBF/PT DLR 01LC1807C). RDZ acknowledges support from CNPq-Brazil (grant 304701/2019-0).

References

- Abrahão CR, Paulo S (2019) Estratégias para o manejo do teiú (*Salvator merianae* Duméril & Bibron, 1839), um lagarto invasor no arquipélago de Fernando de Noronha, PE, Brasil. Universidade de São Paulo. https://doi.org/https://doi.org/10.11606/T.10.2019.tde-03072019-082955
- Abreu RCR de, Rodrigues PJFP (2010) Exotic tree *Artocarpus heterophyllus* (Moraceae) invades the Brazilian Atlantic Rainforest. Rodriguesia 61: 677–688. https://doi.org/10.1590/2175-7860201061409
- Almeida-Neto M, Prado PI, Kubota U, Bariani JM, Aguirre GH, Lewinsohn TM (2010) Invasive grasses and native Asteraceae in the Brazilian Cerrado. Plant Ecology 209: 109–122. https://doi.org/10.1007/s11258-010-9727-8
- Angulo E, Diagne C, Ballesteros-Mejia L, Adamjy T, Ahmed DA, Akulov E, Banerjee AK, Capinha C, Dia CAKM, Dobigny G, Duboscq-Carra VG, Golivets M, Haubrock PJ, Heringer G, Kirichenko N, Kourantidou M, Liu C, Nuñez MA, Renault D, Roiz D, Taheri A, Verbrugge L, Watari Y, Xiong W, Courchamp F (2021) Non-English languages enrich scientific knowledge: the example of economic costs of biological invasions. Science of the Total Environment 775: e144441. https://doi.org/10.1016/j.scitotenv.2020.144441
- Aukema JE, Leung B, Kovacs K, Chivers C, Britton KO, Englin J, Frankel SJ, Haight RG, Holmes TP, Liebhold AM, McCullough DG, Von Holle B (2011) Economic Impacts of Non-Native Forest Insects in the Continental United States. PLoS ONE 6(9): e24587. https://doi.org/10.1371/journal.pone.0024587

- Azevedo-Santos VM, Frederico RG, Fagundes CK, Pompeu PS, Pelicice FM, Padial AA, Nogueira MG, Fearnside PM, Lima LB, Daga VS, Oliveira FJM, Vitule JRS, Callisto M, Agostinho AA, Esteves FA, Lima-Junior DP, Magalhães ALB, Sabino J, Mormul RP, Grasel D, Zuanon J, Vilella FS, Henry R (2019) Protected areas: A focus on Brazilian freshwater biodiversity. Diversity and Distributions 25: 442–448. https://doi.org/10.1111/ddi.12871
- Bacher S, Blackburn TM, Essl F, Genovesi P, Heikkilä J, Jeschke JM, Jones G, Keller R, Kenis M, Kueffer C, Martinou AF, Nentwig W, Pergl J, Pyšek P, Rabitsch W, Richardson DM, Roy HE, Saul WC, Scalera R, Vilà M, Wilson JRU, Kumschick S (2018) Socio-economic impact classification of alien taxa (SEICAT). Methods in Ecology and Evolution 9: 159–168. https://doi.org/10.1111/2041-210X.12844
- Baggio R, Medeiros RB de, Focht T, Boavista L da R, Pillar VD, Müller SC (2018) Effects of initial disturbances and grazing regime on native grassland invasion by *Eragrostis plana* in southern Brazil. Perspectives in Ecology and Conservation 16: 158–165. https://doi. org/10.1016/j.pecon.2018.06.004
- Barbosa EG, Pivello VR, Meirelles ST (2008) Allelopathic evidence in *Brachiaria decumbens* and its potential to invade the Brazilian Cerrados. Brazilian Archives of Biology and Technology 51: 825–831. https://doi.org/10.1590/S1516-89132008000400021
- Beers EH, Suckling DM, Prokopy RJ, Avilla J (2009) Ecology and management of apple arthropod pests. In: Apples: botany, production and uses, 489–519. https://doi.org/10.1079/9780851995922.0489
- Bellard C, Cassey P, Blackburn TM (2016) Alien species as a driver of recent extinctions. Biology Letters 12: e20150623. https://doi.org/10.1098/rsbl.2015.0623
- Benito NP, Lopes-da-Silva M, dos Santos RSS (2016) Potential spread and economic impact of invasive *Drosophila suzukii* in Brazil. Pesquisa Agropecuaria Brasileira 51: 571–578. https://doi.org/10.1590/S0100-204X2016000500018
- Blackburn TM, Essl F, Evans T, Hulme PE, Jeschke JM, Kühn I, Kumschick S, Marková Z, Mrugała A, Nentwig W, Pergl J, Pyšek P, Rabitsch W, Ricciardi A, Richardson DM, Sendek A, Vilà M, Wilson JRU, Winter M, Genovesi P, Bacher S (2014) A Unified Classification of Alien Species Based on the Magnitude of their Environmental Impacts. PLoS Biology 12: e1001850. https://doi.org/10.1371/journal.pbio.1001850
- Boltovskoy D (2015) *Limnoperna fortunei*: The ecology, distribution and control of a swiftly spreading invasive fouling mussel. Springer, Cham, 476 pp. [ISBN 978-3-319-13494-9.]
- Boltovskoy D, Correa N (2015) Ecosystem impacts of the invasive bivalve *Limnoperna fortunei* (golden mussel) in South America. Hydrobiologia 746: 81–95. https://doi.org/10.1007/s10750-014-1882-9
- Boni R, Novelli FZ, Silva AG (2009) Um alerta para os riscos de bioinvasão de jaqueiras, *Artocarpus heterophyllus* Lam., na Reserva Biológica Paulo Fraga Rodrigues, antiga Reserva Biológica Duas Bocas, no Espírito Santo, Sudeste do Brasil. Natureza on line 7: 51–55. https://doi.org/http://www.naturezaonline.com.br
- Bradley BA, Laginhas BB, Whitlock R, Allen JM, Bates AE, Bernatchez G, Diez JM, Early R, Lenoir J, Vilà M, Sorte CJB (2019) Disentangling the abundance–impact relationship for invasive species. Proceedings of the National Academy of Sciences of the United States of America 116: 9919–9924. https://doi.org/10.1073/pnas.1818081116

- Bradshaw CJA, Leroy B, Bellard C, Roiz D, Albert C, Fournier A, Barbet-Massin M, Salles JM, Simard F, Courchamp F (2016) Massive yet grossly underestimated global costs of invasive insects. Nature Communications 7: e12986. https://doi.org/10.1038/ncomms12986
- Brancalion PHS, Meli P, Tymus JRC, Lenti FEB, M. Benini R, Silva APM, Isernhagen I, Holl KD (2019) What makes ecosystem restoration expensive? A systematic cost assessment of projects in Brazil. Biological Conservation 240: e108274. https://doi.org/10.1016/j.biocon.2019.108274
- Brewer JS, Souza FM, Callaway RM, Durigan G (2018) Impact of invasive slash pine (*Pinus elliottii*) on groundcover vegetation at home and abroad. Biological Invasions 20: 2807–2820. https://doi.org/10.1007/s10530-018-1734-z
- Bueno ML, Magalhães ALB, Andrade Neto FR, Alves CBM, Rosa DM, Junqueira NT, Pessali TC, Pompeu PS, Zenni RD (2021) Alien fish fauna of southeastern Brazil: species status, introduction pathways, distribution and impacts. Biological Invasions. https://doi.org/10.1007/s10530-021-02564-x
- Bumbeer J, da Rocha RM, Bornatowski H, Robert M de C, Ainsworth C (2018) Predicting impacts of lionfish (*Pterois volitans*) invasion in a coastal ecosystem of southern Brazil. Biological Invasions 20: 1257–1274. https://doi.org/10.1007/s10530-017-1625-8
- Carlos-Júnior LA, Barbosa NPU, Moulton TP, Creed JC (2015) Ecological Niche Model used to examine the distribution of an invasive, non-indigenous coral. Marine Environmental Research 103: 115–124. https://doi.org/10.1016/j.marenvres.2014.10.004
- Cavalcante ACC, Santos VLV Dos, Rossi LC, Moraes GJD (2015) Potential of five Brazilian populations of Phytoseiidae (Acari) for the biological control of *Bemisia tabaci* (Insecta: Hemiptera). Journal of Economic Entomology 108: 29–33. https://doi.org/10.1093/jee/tou003
- Centro De Estudos Avançados Em Economia Aplicada (CEPEA) e Confederação Nacional Da Agricultura E Pecuária (CNA) (2018) PIB do agronegócio brasileiro de 1996 a 2018. https://www.cepea.esalq.usp.br/br/pib-do-agronegocio-brasileiro.aspx
- Corley JC, Lantschner MV, Martínez AS, Fischbein D, Villacide JM (2019) Management of *Sirex noctilio* populations in exotic pine plantations: critical issues explaining invasion success and damage levels in South America. Journal of Pest Science 92: 131–142. https://doi.org/10.1007/s10340-018-1060-3
- Crystal-Ornelas R, Lockwood JL (2020a) Cumulative meta-analysis identifies declining but negative impacts of invasive species on richness after 20 yr. Ecology 101: 1–11. https://doi.org/10.1002/ecy.3082
- Crystal-Ornelas R, Lockwood JL (2020b) The 'known unknowns' of invasive species impact measurement. Biological Invasions 22: 1513–1525. https://doi.org/10.1007/s10530-020-02200-0
- Crystal-Ornelas R, Hudgins EJ, Cuthbert RN, Haubrock PJ, Fantle-Lepczyk J, Angulo E, Kramer AM, Ballesteros-Mejia L, Leroy B, Leung B, López-López E, Diagne C, Courchamp F (2021) Economic costs of biological invasions within North America. In: Zenni RD, McDermott S, García-Berthou E, Essl F (Eds) The economic costs of biological invasions around the world. NeoBiota 67: 485–510. https://doi.org/10.3897/neobiota.67.58038
- Cuthbert RN, Pattison Z, Taylor NG, Verbrugge L, Diagne C, Ahmed DA, Leroy B, Angulo E, Briski E, Capinha C, Catford JA, Dalu T, Essl F, Gozlan RE, Haubrock PJ, Kourantidou

- M, Kramer AM, Renault D, Wasserman RJ, Courchamp F (2021) Global economic costs of aquatic invasive alien species. Science of the Total Environment 775: e145238. https://doi.org/10.1016/j.scitotenv.2021.145238
- Czepak C, Albernaz KC, Vivan LM, Guimarães HO, Carvalhais T (2013) Primeiro registro de ocorrência de *Helicoverpa armigera* (Hübner) (Lepidoptera: Noctuidae) no Brasil. Pesquisa Agropecuária Tropical 43: 110–113. https://doi.org/10.1590/S1983-40632013000100015
- da Rosa CA, de Almeida Curi NH, Puertas F, Passamani M (2017) Alien terrestrial mammals in Brazil: current status and management. Biological Invasions 19: 2101–2123. https://doi.org/10.1007/s10530-017-1423-3
- Damasceno G, Souza L, Pivello VR, Gorgone-Barbosa E, Giroldo PZ, Fidelis A (2018) Impact of invasive grasses on Cerrado under natural regeneration. Biological Invasions 20: 3621–3629. https://doi.org/10.1007/s10530-018-1800-6
- Darrigran G, Damborenea C (2011) Ecosystem engineering impact of *Limnoperna fortunei* in South America. Zoological Science 28: 1–7. https://doi.org/10.2108/zsj.28.1
- Darrigran G, Damborenea C, Greco N (2007) An evaluation pattern for antimacrofouling procedures: *Limnoperna fortunei* larvae study in a hydroelectric power plant in South America. Ambio 36: 575–579. https://doi.org/10.1579/0044-7447(2007)36[575:AEPFAP]2.0.CO;2
- Dawson W, Moser D, Van Kleunen M, Kreft H, Pergl J, Pyšek P, Weigelt P, Winter M, Lenzner B, Blackburn TM, Dyer EE, Cassey P, Scrivens SL, Economo EP, Guénard B, Capinha C, Seebens H, García-Díaz P, Nentwig W, García-Berthou E, Casal C, Mandrak NE, Fuller P, Meyer C, Essl F (2017) Global hotspots and correlates of alien species richness across taxonomic groups. Nature Ecology and Evolution 1: 1–7. https://doi.org/10.1038/s41559-017-0186
- De Barro PJ, Liu SS, Boykin LM, Dinsdale AB (2011) *Bemisia tabaci*: A statement of species status. Annual Review of Entomology 56: 1–19. https://doi.org/10.1146/annurevento-112408-085504
- de Campos MCS, de Andrade AFA, Kunzmann B, Galvão DD, Silva FA, Cardoso AV, Carvalho MD, Mota HR (2014) Modelling of the potential distribution of *Limnoperna fortunei* (Dunker, 1857) on a global scale. Aquatic Invasions 9: 253–265. https://doi.org/10.3391/ai.2014.9.3.03
- de Moraes LA, Marubayashi JM, Yuki VA, Ghanim M, Bello VH, De Marchi BR, da Fonseca Barbosa L, Boykin LM, Krause-Sakate R, Pavan MA (2017) New invasion of *Bemisia tabaci* Mediterranean species in Brazil associated to ornamental plants. Phytoparasitica 45: 517–525. https://doi.org/10.1007/s12600-017-0607-9
- Dechoum M de S, Giehl ELH, Sühs RB, Silveira TCL, Ziller SR (2019) Citizen engagement in the management of non-native invasive pines: Does it make a difference? Biological Invasions 21: 175–188. https://doi.org/10.1007/s10530-018-1814-0
- Deprá M, Poppe JL, Schmitz HJ, De Toni DC, Valente VLS (2014) The first records of the invasive pest *Drosophila suzukii* in the South American continent. Journal of Pest Science 87: 379–383. https://doi.org/10.1007/s10340-014-0591-5
- Diagne C, Leroy B, Gozlan RE, Vaissiere AC, Assailly C, Nuninger L, Roiz D, Jourdain F, Jarić I, Courchamp F (2020) InvaCost: a public database of the economic costs of biological invasions worldwide. Scientific Data 7: e277. https://doi.org/10.1038/s41597-020-00586-z

- Diagne C, Leroy B, Vaissière A-C, Gozlan RE, Roiz D, Jarić I, Salles JM, Bradshaw CJA, Courchamp F (2021) High and rising economic costs of biological invasions worldwide. Nature 592: 571–576. https://doi.org/10.1038/s41586-021-03405-6
- Doherty TS, Glen AS, Nimmo DG, Ritchie EG, Dickman CR (2016) Invasive predators and global biodiversity loss. Proceedings of the National Academy of Sciences of the United States of America 113: 11261–11265. https://doi.org/10.1073/pnas.1602480113
- Durigan G, De Siqueira MF, Franco GADC (2007) Threats to the Cerrado remnants of the State of São Paulo, Brazil. Scientia Agricola 64: 355–363. https://doi.org/10.1590/S0103-90162007000400006
- Fabricante JR, Araújo KCT de, Andrade LA de, Ferreira JVA (2012) Invasão biológica de *Artocarpus heterophyllus* Lam. (Moraceae) em um fragmento de Mata Atlântica no Nordeste do Brasil: impactos sobre a fitodiversidade e os solos dos sítios invadidos. Acta Botanica Brasilica 26: 399–407. https://doi.org/10.1590/S0102-33062012000200015
- Ferreira NR, De Medeiros RB, Soares GLG (2008) Potencial alelopático do capim-annoni-2 (*Eragrostis plana* Nees) na germinação de sementes de gramíneas perenes estivais. Revista Brasileira de Sementes 30: 43–50. https://doi.org/10.1590/S0101-31222008000200006
- Fontoura PM, Dyer E, Blackburn TM, Orsi ML (2013) Espécies de aves não nativas no Brasil. Neotropical Biology and Conservation 8: 165–175. https://doi.org/10.4013/nbc.2013.83.07
- Forti LR, Becker CG, Tacioli L, Pereira VR, Santos ACFA, Oliveira I, Haddad CFB, Toledo LF (2017) Perspectives on invasive amphibians in Brazil. PLoS ONE 112(9): e0184703. https://doi.org/10.1371/journal.pone.0184703
- Fox J, Weisberg S (2019) An R Companion to Applied Regression (3rd edn.). Sage, Thousand Oaks.
- Frehse F de A, Braga RR, Nocera GA, Vitule JRS (2016) Non-native species and invasion biology in a megadiverse country: scientometric analysis and ecological interactions in Brazil. Biological Invasions 18: 3713–3725. https://doi.org/10.1007/s10530-016-1260-9
- Gallardo B, Clavero M, Sánchez MI, Vilà M (2016) Global ecological impacts of invasive species in aquatic ecosystems. Global Change Biology 22: 151–163. https://doi.org/10.1111/gcb.13004
- Gilbertson RL, Batuman O, Webster CG, Adkins S (2015) Role of the Insect Supervectors *Bemisia tabaci* and *Frankliniella occidentalis* in the Emergence and Global Spread of Plant Viruses. Annual Review of Virology 2: 67–93. https://doi.org/10.1146/annurev-virology-031413-085410
- Gorgone-Barbosa E, Pivello VR, Baeza MJ, Fidelis A (2016) Disturbance as a factor in breaking dormancy and enhancing invasiveness of African grasses in a Neotropical Savanna. Acta Botanica Brasilica 30: 131–137. https://doi.org/10.1590/0102-33062015abb0317
- Goodhue RE, Bolda M, Farnsworth D, Williams JC, Zalom FG (2011) Spotted wing drosophila infestation of California strawberries and raspberries: Economic analysis of potential revenue losses and control costs. Pest Management Science 67: 1396–1402. https://doi.org/10.1002/ps.2259
- Gould E, Pettersson J, Higgs S, Charrel R, de Lamballerie X (2017) Emerging arboviruses: Why today? One Health 4: 1–13. https://doi.org/10.1016/j.onehlt.2017.06.001

- Guimarães TCS, Schmidt IB (2017) A systematization of information on Brazilian Federal protected areas with management actions for Animal Invasive Alien Species. Perspectives in Ecology and Conservation 15: 136–140. https://doi.org/10.1016/j.pecon.2017.06.005
- Haddad V, Stolf HO, Risk JY, França FOS, Cardoso JLC (2015) Report of 15 injuries caused by lionfish (*Pterois volitans*) in aquarists in Brazil: A critical assessment of the severity of envenomations. Journal of Venomous Animals and Toxins Including Tropical Diseases 21: 1–8. https://doi.org/10.1186/s40409-015-0007-x
- Hegel CGZ, Marini MA (2013) Impact of the wild boar, Sus scrofa, on a fragment of Brazilian Atlantic Forest. Neotropical Biology and Conservation 8(1): 17–24.
- Heringer G, Angulo E, Ballesteros-Mejia L, Capinha C, Courchamp F, Diagne C, Duboscq-Carra VG, Nuñez MA, Zenni RD (2021) The economic costs of biological invasions in Central and South America: a first regional assessment. In: Zenni RD, McDermott S, García-Berthou E, Essl F (Eds) The economic costs of biological invasions around the world. NeoBiota 67: 401–426. https://doi.org/10.3897/neobiota.67.59193
- Inoue-Nagata AK, Lima MF, Gilbertson RL (2016) Uma revisão de geminiviroses (begomoviroses) em hortaliças e outras culturas: Situação atual e estratégias de manejo. Horticultura Brasileira 34: 8–18. https://doi.org/10.1590/S0102-053620160000100002
- Jiang D, Chen S, Hao M, Fu J, Ding F (2018) Mapping the Potential Global Codling Moth (Cydia pomonella L.) Distribution Based on a Machine Learning Method. Scientific Reports 8: 1–8. https://doi.org/10.1038/s41598-018-31478-3
- IUCN (2020) IUCN EICAT Categories and Criteria. The Environmental Impact Classification for Alien Taxa First edition. IUCN, Gland, Switzerland and Cambridge.
- Jones BA (2017) Invasive Species Impacts on Human Well-being Using the Life Satisfaction Index. Ecological Economics 134: 250–257. https://doi.org/10.1016/j.ecolecon.2017.01.002
- Kovaleski A, Carbonari JJ, Albuquerque M (2015) Traça-da-maçã, *Cydia pomonella* (L.). Pragas introduzidas no Brasil: insetos e ácaros: 246–261. https://www.alice.cnptia.embrapa.br/handle/doc/1023347
- Kovaleski A, Mumford J (2007) Pulling out the evil by the root: The codling moth *Cydia pomo-nella* eradication programme in Brazil. Area-Wide Control of Insect Pests: From Research to Field Implementation: 581–590. https://doi.org/10.1007/978-1-4020-6059-5_54
- Leite RC, dos Santos AC, dos Santos JGD, Leite RC, de Oliveira LBT, Hungria M (2019) Mitigation of mombasa grass (*Megathyrsus maximus*) dependence on nitrogen fertilization as a function of inoculation with *Azospirillum brasilense*. Revista Brasileira de Ciência do Solo 43: 1–14. https://doi.org/10.1590/18069657rbcs20180234
- Leroy B, Kramer A, Vaissière A-C, Courchamp F, Diagne C (2020) Analysing global economic costs of invasive alien species with the invacost R package. bioRxiv 2020.12.10.419432. https://doi.org/10.1101/2020.12.10.419432
- Leung B, Lodge DM, Finnoff D, Shogren JF, Lewis MA, Lamberti G (2002) An ounce of prevention or a pound of cure: Bioeconomic risk analysis of invasive species. Proceedings of the Royal Society B: Biological Sciences 269: 2407–2413. https://doi.org/10.1098/ rspb.2002.2179
- Mantoani MC, Torezan JMD (2016) Regeneration response of Brazilian Atlantic Forest woody species to four years of *Megathyrsus maximus* removal. Forest Ecology and Management 359: 141–146. https://doi.org/10.1016/j.foreco.2015.10.004

- Marcondes CB, Ximenes M de FF de M (2016) Zika virus in Brazil and the danger of infestation by *Aedes* (Stegomyia) mosquitoes. Revista da Sociedade Brasileira de Medicina Tropical 49: 4–10. https://doi.org/10.1590/0037-8682-0220-2015
- Martelli CMT, Siqueira JB, Parente MPPD, Zara AL de SA, Oliveira CS, Braga C, Pimenta FG, Cortes F, Lopez JG, Bahia LR, Mendes MCO, da Rosa MQM, de Siqueira Filha NT, Constenla D, de Souza WV (2015) Economic Impact of Dengue: Multicenter Study across Four Brazilian Regions. PLoS Neglected Tropical Diseases 9(9): e0004042. https://doi.org/10.1371/journal.pntd.0004042
- Medeiros RB de, Focht T (2007) Invasão, prevenção, controle e utilização do capim-annoni-2 (*Eragrostis plana* Nees) no Rio Grande do Sul, Brasil 1 Invasion, prevention, control and utilization of capim-annoni-2. 2: 105–114.
- Mello JHF, Moulton TP, Raíces DSL, Bergallo HG (2015) Sobre ratos e jaqueiras: Modelando a capacidade suporte de uma população do rato-de-espinho da Mata Atlântica *Trinomys dimidiatus* (Günther,1877) Rodentia, Echimyidae em relação a diferentes abundâncias de jaqueiras (*Artocarpus heterophyllus* L.). Brazilian Journal of Biology 75: 208–215. https://doi.org/10.1590/1519-6984.11613
- Mello K de, Valente RA, Randhir TO, Vettorazzi CA (2018) Impacts of tropical forest cover on water quality in agricultural watersheds in southeastern Brazil. Ecological Indicators 93: 1293–1301. https://doi.org/10.1016/j.ecolind.2018.06.030
- Miranda RJ, Nunes J de ACC, Mariano-Neto E, Sippo JZ, Barros F (2018) Do invasive corals alter coral reef processes? An empirical approach evaluating reef fish trophic interactions. Marine Environmental Research 138: 19–27. https://doi.org/10.1016/j.marenvres.2018.03.013
- Mittermeier RA, Turner WR, Larsen FW, Brooks TM, Gascon C (2011) Global Biodiversity Conservation: The Critical Role of Hotspots. In: Zachos FE (Ed.) Springer Biosiversity Hotspots, 546 pp. https://doi.org/10.1007/978-3-642-20992-5_1
- Myers N, Mittermeier RA, Mittermeier CG, Fonseca GAB da, Kent J (2000) Biodiversity hotspots for conservation priorities. African Journal of Herpetology 403: 853–858. https://doi.org/10.1038/35002501
- Navas-Castillo J, Fiallo-Olivé E, Sánchez-Campos S (2011) Emerging virus diseases transmitted by whiteflies. Annual Review of Phytopathology 49: 219–248. https://doi.org/10.1146/annurev-phyto-072910-095235
- Nuñez MA, Pauchard A, Ricciardi A (2020) Invasion Science and the Global Spread of SARS-CoV-2. Trends in Ecology and Evolution 35: 642–645. https://doi.org/10.1016/j. tree.2020.05.004
- Oliveira CM, Auad AM, Mendes SM, Frizzas MR (2013) Economic impact of exotic insect pests in Brazilian agriculture. Journal of Applied Entomology 137: 1–15. https://doi.org/10.1111/jen.12018
- Oliveira CM, Auad AM, Mendes SM, Frizzas MR (2014) Crop losses and the economic impact of insect pests on Brazilian agriculture. Crop Protection 56: 50–54. https://doi.org/10.1016/j.cropro.2013.10.022
- Overbeck GE, Vélez-Martin E, Scarano FR, Lewinsohn TM, Fonseca CR, Meyer ST, Müller SC, Ceotto P, Dadalt L, Durigan G, Ganade G, Gossner MM, Guadagnin DL, Lorenzen K, Jacobi CM, Weisser WW, Pillar VD (2015) Conservation in Brazil needs to

- include non-forest ecosystems. Diversity and Distributions 21: 1455–1460. https://doi.org/10.1111/ddi.12380
- Paini DR, Sheppard AW, Cook DC, De Barro PJ, Worner SP, Thomas MB (2016) Global threat to agriculture from invasive species. Proceedings of the National Academy of Sciences of the United States of America 113: 7575–7579. https://doi.org/10.1073/pnas.1602205113
- Pauchard A, Meyerson LA, Bacher S, Blackburn TM, Brundu G, Cadotte MW, Courchamp F, Essl F, Genovesi P, Haider S, Holmes ND, Hulme PE, Jeschke JM, Lockwood JL, Novoa A, Nuñez MA, Peltzer DA, Pyšek P, Richardson DM, Simberloff D, Smith K, van Wilgen BW, Vilà M, Wilson JRU, Winter M, Zenni RD (2018) Biodiversity assessments: Origin matters. PLoS Biology 16: 8–11. https://doi.org/10.1371/journal.pbio.2006686
- Pedrosa F, Salerno R, Padilha FVB, Galetti M (2015) Current distribution of invasive feral pigs in Brazil: Economic impacts and ecological uncertainty. Natureza e Conservacao 13: 84–87. https://doi.org/10.1016/j.ncon.2015.04.005
- Pelicice FM, Vitule JRS, Lima Junior DP, Orsi ML, Agostinho AA (2014) A serious new threat to Brazilian freshwater ecosystems: The naturalization of nonnative fish by decree. Conservation Letters 7: 55–60. https://doi.org/10.1111/conl.12029
- Penteado SDRC, Trentini RDF, Iede ET, Filho WR (2000) Ocorrência, distribuição, danos e controle de pulgões do gênero *Cinara* em *Pinus* Spp. no Brasil. Floresta 30. https://doi.org/10.5380/rf.v30i12.2324
- Pimentel D, McNair S, Janecka J, Wightman J, Simmonds C, O'Connell C, Wong E, Russel L, Zern J, Aquino T, Tsomondo T (2001) Economic and environmental threats of alien plant, animal, and microbe invasions. Agriculture, Ecosystems and Environment 84: 1–20. https://doi.org/10.1016/S0167-8809(00)00178-X
- Pozebon H, Marques RP, Padilha G, O Neal M, Valmorbida I, Bevilaqua JG, Tay WT, Arnemann JA (2020) Arthropod Invasions Versus Soybean Production in Brazil: A Review. Journal of economic entomology 113: 1591–1608. https://doi.org/10.1093/jee/toaa108
- Ramalho ACO, da Silva RJ, Schwartz HO, Péres AK (2009) Helminths from an introduced species (Tupinambis merianae), and two endemic species (Trachylepis atlantica and Amphisbaena ridleyi) from Fernando de Noronha Archipelago, Brazil. Journal of Parasitology 95(4): 1026–1028. https://doi.org/10.1645/GE-1689.1
- Ribeiro KT, Filippo DC, Paiva CL, Madeira JA, Nascimento JS (2000) Ocupação por *Brachia-ria* spp. (Poaceae) no Parque Nacional da Serra do Cipó e infestação decorrente da obra de pavimentação da rodovia MG-010, na APA Morro da Pedreira, Minas Gerais. Anais do Simpósio Brasileiro de Espécies Invasoras, Ministério do Meio Ambiente, Brasília-DF: 1–17. http://www.mma.gov.br/estruturas/174/_arquivos/174_05122008113143.pdf
- Ribeiro MC, Metzger JP, Martensen AC, Ponzoni FJ, Hirota MM (2009) The Brazilian Atlantic Forest: How much is left, and how is the remaining forest distributed? Implications for conservation. Biological Conservation 142: 1141–1153. https://doi.org/10.1016/j.biocon.2009.02.021
- Ricciardi A, Hoopes MF, Marchetti MP, Lockwood JL (2013) Progress toward understanding the ecological impacts of nonnative species. Ecological Monographs 83: 263–282. https:// doi.org/10.1890/13-0183.1
- Rico-Sánchez AE, Haubrock PJ, Cuthbert RN, Angulo E, Ballesteros-Mejia L, López-López E, Duboscq-Carra VG, Nuñez MA, Diagne C, Courchamp F (2021) Economic costs of

- invasive alien species in Mexico. In: Zenni RD, McDermott S, García-Berthou E, Essl F (Eds) The economic costs of biological invasions around the world. NeoBiota 67: 459–483. https://doi.org/10.3897/neobiota.67.63846
- Riet-Correa B, Castro MB, Lemos RA, Riet-Correa G, Mustafa V, Riet-Correa F (2011) *Brachiaria* spp. poisoning of ruminants in Brazil. Pesquisa Veterinária Brasileira 31: 183–192. https://doi.org/10.1590/S0100-736X2011000300001
- Schnell e Schühli G, Penteado SC, Barbosa LR, Filho WR, Iede ET (2016) A review of the introduced forest pests in Brazil. Pesquisa Agropecuária Brasileira 51: 397–406. https://doi.org/10.1590/S0100-204X2016000500001
- Seebens H, Blackburn TM, Dyer EE, Genovesi P, Hulme PE, Jeschke JM, Pagad S, Pyšek P, Winter M, Arianoutsou M, Bacher S, Blasius B, Brundu G, Capinha C, Celesti-Grapow L, Dawson W, Dullinger S, Fuentes N, Jäger H, Kartesz J, Kenis M, Kreft H, Kühn I, Lenzner B, Liebhold A, Mosena A, Moser D, Nishino M, Pearman D, Pergl J, Rabitsch W, Rojas-Sandoval J, Roques A, Rorke S, Rossinelli S, Roy HE, Scalera R, Schindler S, Štajerová K, Tokarska-Guzik B, Van Kleunen M, Walker K, Weigelt P, Yamanaka T, Essl F (2017) No saturation in the accumulation of alien species worldwide. Nature Communications 8: 1–9. https://doi.org/10.1038/ncomms14435
- Seebens H, Bacher S, Blackburn TM, Capinha C, Dawson W, Dullinger S, Genovesi P, Hulme PE, van Kleunen M, Kühn I, Jeschke J, Lenzner B, Liebhold AM, Pattison Z, Pergl J, Pyšek P, Winter M, Essl F (2020) Projecting the continental accumulation of alien species through to 2050. Global Change Biology 27(5): 970–982. https://doi.org/10.1111/gcb.15333
- Shackleton RT, Shackleton CM, Kull CA (2019) The role of invasive alien species in shaping local livelihoods and human well-being: A review. Journal of Environmental Management 229: 145–157. https://doi.org/10.1016/j.jenvman.2018.05.007
- Shepard DS, Coudeville L, Halasa YA, Zambrano B, Dayan GH (2011) Economic impact of dengue illness in the Americas. American Journal of Tropical Medicine and Hygiene 84: 200–207. https://doi.org/10.4269/ajtmh.2011.10-0503
- Silva JE, Assis CPO, Ribeiro LMS, Siqueira HAA (2016) Field-Evolved Resistance and Cross-Resistance of Brazilian *Tuta absoluta* (Lepidoptera: Gelechiidae) populations to Diamide Insecticides. Journal of Economic Entomology 109: 2190–2195. https://doi.org/10.1093/jee/tow161
- Silva R, Vinagre C, Kitahara MV, Acorsi IV, Mizrahi D, Flores AAV (2019) Sun coral invasion of shallow rocky reefs: effects on mobile invertebrate assemblages in Southeastern Brazil. Biological Invasions 21: 1339–1350. https://doi.org/10.1007/s10530-018-1903-0
- Soares-filho B, Rajão R, Macedo M, Carneiro A, Costa W, Coe M, Rodrigues H, Alencar A (2014) Cracking Brazil's Forest Code. Science 344: 363–364. https://doi.org/10.1126/science.1246663
- Strayer DL (2012) Eight questions about invasions and ecosystem functioning. Ecology Letters 15: 1199–1210. https://doi.org/10.1111/j.1461-0248.2012.01817.x
- Shukla P, Shukla M, Shukla Y, Shukla A (2018) Comparison of Country / Economies at Stage of Development with Movement in Rankings of Countries on Global Competitiveness. Medcave Journal of Business Management 1: e101.
- Teich V, Arinelli R, Fahham L (2017) *Aedes aegypti* e sociedade: o impacto econômico das arboviroses no Brasil. Jornal Brasileiro de Economia da Saúde 9: 267–276. https://doi.org/10.21115/JBES.v9.n3.p267-76

- Thomazoni D, Soria MF, Pereira EJG, Degrande PE (2013) *Helicoverpa armigera*: perigo iminente aos cultivos de algodão, soja e milho do estado de Mato Grosso. Circular técnica: 12. Embrapa Agropecuária Oeste (CPAO), Cuiabá.
- Valduga MO, Zenni RD, Vitule JRS (2016) Ecological impacts of non-native tree species plantations are broad and heterogeneous: A review of Brazilian research. Anais da Academia Brasileira de Ciencias 88: 1675–1688. https://doi.org/10.1590/0001-3765201620150575
- Venter O, Sanderson EW, Magrach A, Allan JR, Beher J, Jones KR, Possingham HP, Laurance WF, Wood P, Fekete BM, Levy MA, Watson JEM (2016) Sixteen years of change in the global terrestrial human footprint and implications for biodiversity conservation. Nature Communications 7: 1–11. https://doi.org/10.1038/ncomms12558
- Vilà M, Espinar JL, Hejda M, Hulme PE, Jarošík V, Maron JL, Pergl J, Schaffner U, Sun Y, Pyšek P (2011) Ecological impacts of invasive alien plants: A meta-analysis of their effects on species, communities and ecosystems. Ecology Letters 14: 702–708. https://doi.org/10.1111/j.1461-0248.2011.01628.x
- Walsh DB, Bolda MP, Goodhue RE, Dreves AJ, Lee J, Bruck DJ, Walton VM, O'Neal SD, Zalom FG (2011) Drosophila suzukii (Diptera: Drosophilidae): Invasive pest of ripening soft fruit expanding its geographic range and damage potential. Journal of Integrated Pest Management 2: 3–9. https://doi.org/10.1603/IPM10010
- Wittenberg R, Cock MJW (2001) Invasive alien species: a toolkit of best prevention and management policies. CAB International. https://doi.org/10.1079/9780851995694.0000
- Zanin Hegel CG, Ângelo Marini M (2013) Impacto do javali Europeu, *Sus scrofa*, em um fragmento da Mata Atlântica Brasileira. Neotropical Biology and Conservation 8: 17–24. https://doi.org/10.4013/nbc.2013.81.03
- Zenni RD (2015) The naturalized flora of Brazil: A step towards identifying future invasive non-native species. Rodriguesia 66: 1137–1144. https://doi.org/10.1590/2175-7860201566413
- Zenni RD, Ziller SR (2011) An overview of invasive plants in Brazil. Revista Brasileira de Botânica 34: 431–446. https://doi.org/10.1590/S0100-84042011000300016
- Ziller S, Zenni R, Souza Bastos L, Possato Rossi V, Wong LJ, Pagad S (2020) Global register of introduced and invasive species- Brazil. Version 1.4. Invasive Species Specialist Group ISSG. Checklist dataset accessed via GBIF.org [2020-09-11]

Supplementary material I

Table S1. Observed costs for Brazil from the invacost database including the confidence attributed to the observed costs

Authors: José Ricardo Pires Adelino, Gustavo Heringer, Christophe Diagne, Franck Courchamp, Lucas Del Bianco Faria, Rafael Dudeque Zenni

Data type: cost

Explanation note: https://doi.org/10.6084/m9.figshare.12668570

Copyright notice: This dataset is made available under the Open Database License (http://opendatacommons.org/licenses/odbl/1.0/). The Open Database License (ODbL) is a license agreement intended to allow users to freely share, modify, and use this Dataset while maintaining this same freedom for others, provided that the original source and author(s) are credited.

Link: https://doi.org/10.3897/neobiota.67.59185.suppl1

Supplementary material 2

Table S2. Observed costs for Brazil from the invacost database organized into the following group of intervention: damage, management, and mixed

Authors: José Ricardo Pires Adelino, Gustavo Heringer, Christophe Diagne, Franck Courchamp, Lucas Del Bianco Faria, Rafael Dudeque Zenni

Data type: cost

Explanation note: https://doi.org/10.6084/m9.figshare.12668570

Copyright notice: This dataset is made available under the Open Database License (http://opendatacommons.org/licenses/odbl/1.0/). The Open Database License (ODbL) is a license agreement intended to allow users to freely share, modify, and use this Dataset while maintaining this same freedom for others, provided that the original source and author(s) are credited.

Link: https://doi.org/10.3897/neobiota.67.59185.suppl2

Supplementary material 3

Table S3. Observed mixed costs for Brazil from the invacost database

Authors: José Ricardo Pires Adelino, Gustavo Heringer, Christophe Diagne, Franck Courchamp, Lucas Del Bianco Faria, Rafael Dudeque Zenni

Data type: cost

Explanation note: https://doi.org/10.6084/m9.figshare.12668570

Copyright notice: This dataset is made available under the Open Database License (http://opendatacommons.org/licenses/odbl/1.0/). The Open Database License (ODbL) is a license agreement intended to allow users to freely share, modify, and use this Dataset while maintaining this same freedom for others, provided that the original source and author(s) are credited.

Link: https://doi.org/10.3897/neobiota.67.59185.suppl3

Supplementary material 4

Table S4

Authors: José Ricardo Pires Adelino, Gustavo Heringer, Christophe Diagne, Franck Courchamp, Lucas Del Bianco Faria, Rafael Dudeque Zenni

Data type: cost

Explanation note: All costs for Brazil present in the invacost database at the time of the analysis: https://doi.org/10.6084/m9.figshare.12668570

Copyright notice: This dataset is made available under the Open Database License (http://opendatacommons.org/licenses/odbl/1.0/). The Open Database License (ODbL) is a license agreement intended to allow users to freely share, modify, and use this Dataset while maintaining this same freedom for others, provided that the original source and author(s) are credited.

Link: https://doi.org/10.3897/neobiota.67.59185.suppl4

Supplementary material 5

Table S5

Authors: José Ricardo Pires Adelino, Gustavo Heringer, Christophe Diagne, Franck Courchamp, Lucas Del Bianco Faria, Rafael Dudeque Zenni

Data type: cost

Explanation note: Cost of species by activity sectors

Copyright notice: This dataset is made available under the Open Database License (http://opendatacommons.org/licenses/odbl/1.0/). The Open Database License (ODbL) is a license agreement intended to allow users to freely share, modify, and use this Dataset while maintaining this same freedom for others, provided that the original source and author(s) are credited.

Link: https://doi.org/10.3897/neobiota.67.59185.suppl5